#### INSTALLATION GUIDE

Everything you wanted to know but were too afraid to ask

# serene

# create a tranquil environment





## WHOA, HOLD IT!

- 1 Hit the off switch on any power before install.
- 2 Install must only be carried out by someone suitably qualified.
- 3 Only use the product at the specified voltage and frequency.
- 4 There is no four. It would be sweet though if you 4 the packaging.







P40 F





### SUSPENDED INSTALLATION




Drill time! Drill holes in the ceiling.



Hammer time! Insert plastic plugs into the holes.



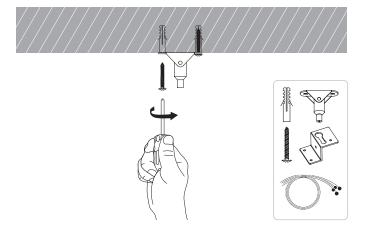


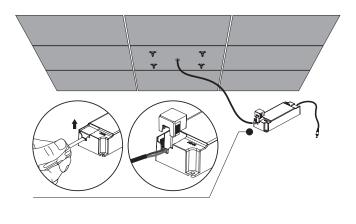


Fix the ceiling barrels using screws into the drilled holes.



Connect incoming wire to primary terminals of the LED driver.





5

Pull the suspension wires through the ceiling barrels and press the barrel to adjust the length of the wires. Connect LED driver to panel.



Installation is complete. Have a holiday.

