INSTALLATION GUIDE

Everything you wanted to know but were too afraid to ask

olio

limitless luminaires in one light



ence

MAKING LIGHT WORK

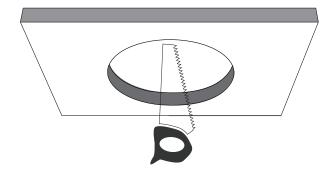
+61 3 9486 3699 sales@ambiencelighting.com.au **ambiencelighting.com.au**

1

Make a hole in the false ceiling as per nominated sizes:

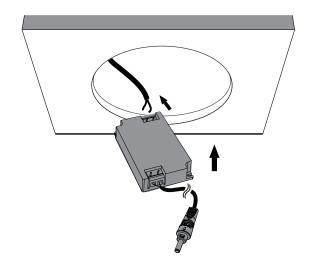
XS: Ø45mm

- S: Ø68mm
- M: Ø100mm
- L: Ø125mm
- XL: Ø150mm



2

Position and plug LED driver in ceiling space, like this.

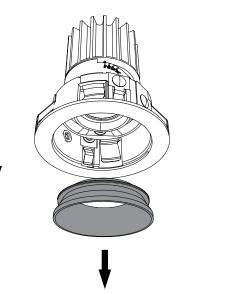


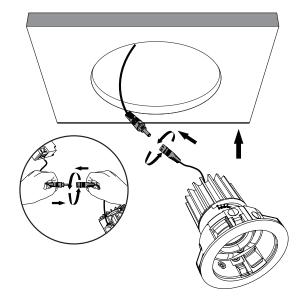
3

Remove the secondary reflector from the fitting by pulling it out.



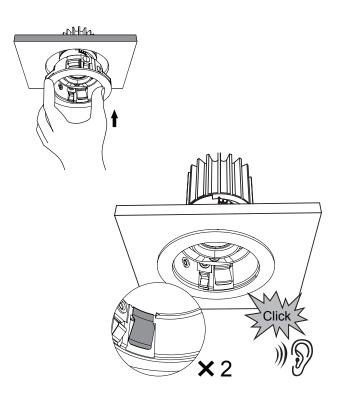
Connect the LED driver to the fitting.





5

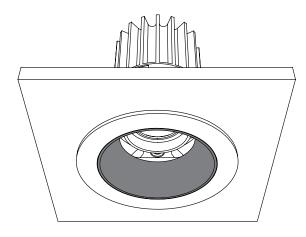
Push the fitting into the hole until you hear a 'click' sound and until it's fully secured.



Note: Must use own ears. Ears not supplied.

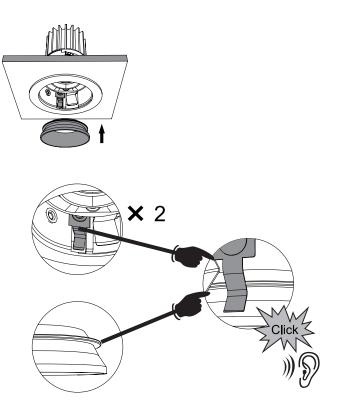


Done.



6

Insert the secondary reflector back into the fitting.





Bingo.

