INSTALLATION GUIDE

Everything you wanted to know but were too afraid to ask


meerkat

focus in

MEERKAT DOWNLIGHT

ence

MAKING LIGHT WORK



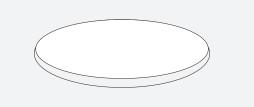


WHOA, HOLD IT!

- Hit the off switch on any power before install.
- Install must only be carried out by someone suitably qualified.
- Only use the product at the specified voltage and frequency.
- There is no four. It would be sweet though if you the packaging.

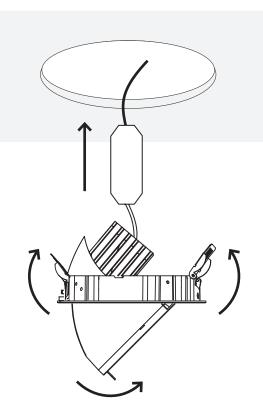
+61 3 9486 3699 sales@ambiencelighting.com.au **ambiencelighting.com.au** 1

Make a hole, Ø 144mm in false ceiling.



2

Position and plug LED driver in ceiling space, like this.



3

Push the housing into the hole by compressing the spring clips, just like that.



Release the spring clips once the fitting fits into the hole and adjust to the required angle, and that's that.

