INSTALLATION GUIDE

Everything you wanted to know but were too afraid to ask



your go-to downlight

KIT STANDARD





WHOA, HOLD IT!

- 1 Hit the off switch on any power before install.
- 2 Install must only be carried out by someone suitably qualified.
- 3 Only use the product at the specified voltage and frequency.
- There is no four.
 It would be sweet though if you
 the packaging.







P20 R





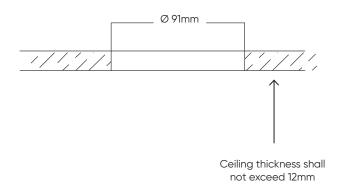


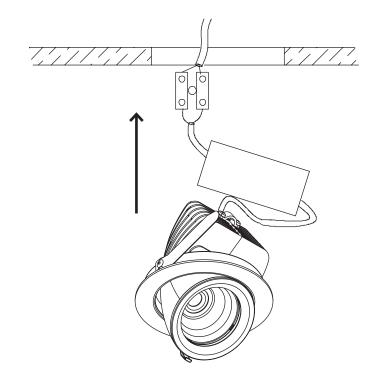


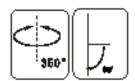
Make a hole, Ø 91mm at false ceiling



Position and plug LED driver in ceiling space.









Push the housing into the hole by compressing spring clips.



Release the spring clips once the fitting fits into the hole and adjust to the required angle.

