INSTALLATION GUIDE

Everything you wanted to know but were too afraid to ask

flux

move it

FLUX TRIPLE DOWNLIGHT





WHOA, HOLD IT!

- 1 Hit the off switch on any power before install.
- 2 Install must only be carried out by someone suitably qualified.
- 3 Only use the product at the specified voltage and frequency.
- There is no four. It would be sweet though if you ♣ the packaging.







P20 RoH

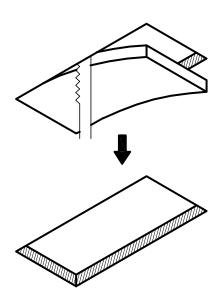







Make holes in the fall ceiling as per nominated sizes:

XS: 308mm x 100mm S: 430mm x 130mm



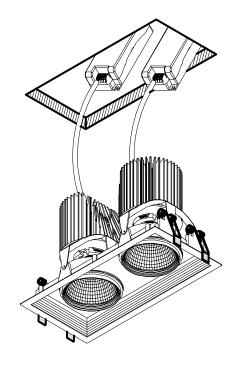


Push the housing into the hole by compressing the spring clips, just like that.





Position and plug LED driver in ceiling space, like this.



Note: This is an optical illusion. There are really three downlights NOT two here. $\begin{tabular}{c} \end{tabular}$



Release the spring clips once the fitting fits into the hole and adjust to the required angle, and that's that.

