#### INSTALLATION GUIDE

Everything you wanted to know but were too afraid to ask

# flow


go with it

#### FLOW TRIMLESS DOWNLIGHT

lence

MAKING LIGHT WORK

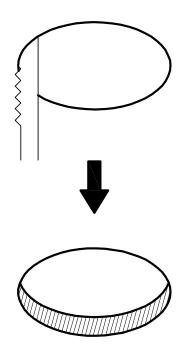
am

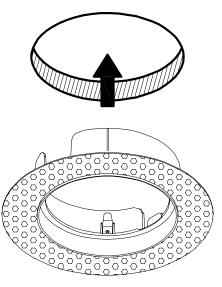


+61 3 9486 3699 sales@ambiencelighting.com.au **ambiencelighting.com.au**  1

Make a hole, Ø 130mm in false ceiling.

Fix the trimless frame on the ceiling using a screw driver.





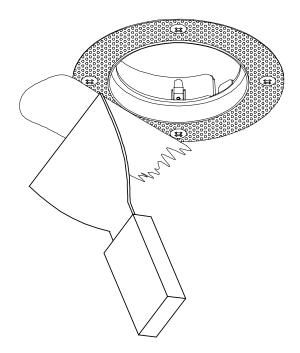
### 3

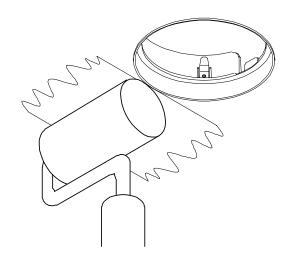
Plaster onto the trimless frame to obtain a neat cut-out.



2

Once it's nice and flush, get a little Picasso over the plaster.





## 5

Position driver in the ceiling space. Push the housing in the hole using springs.

# 6

Make sure the housing is held tight in its position and get rid of any stains/marks using a clean cloth or glove.

