INSTALLATION GUIDE

Everything you wanted to know but were too afraid to ask



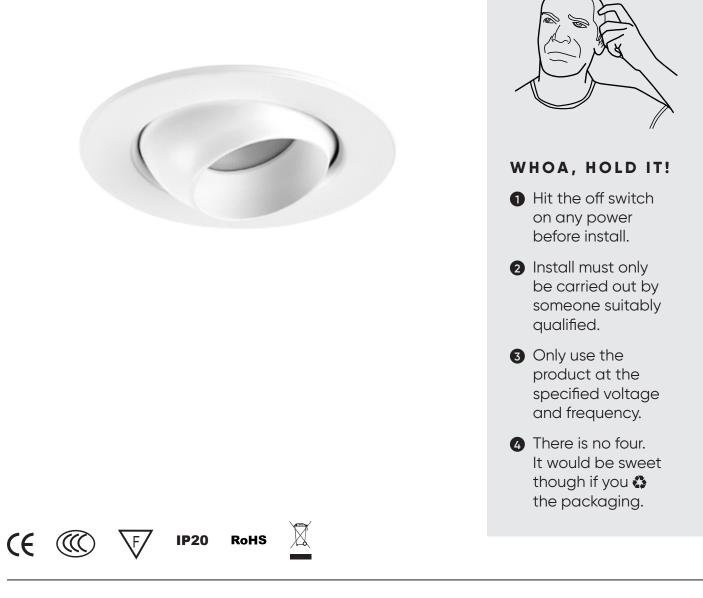
cabinet light

DIORAMA DOWNLIGHT

ence

MAKING LIGHT WORK

am



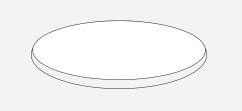
+61 3 9486 3699 sales@ambiencelighting.com.au **ambiencelighting.com.au**

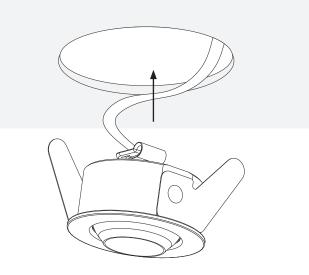


Make a hole, Ø42mm in the cabinet/shelf.

2

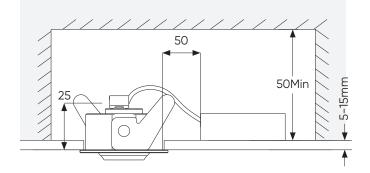
Position and plug LED driver in the cavity, like this.





3

Push the housing into the hole by compressing the spring clips, just like that. Please note ceiling clearances as marked below.





Release the spring clips once the fitting fits into the hole and adjust to the required angle while holding the trim to prevent it from falling out, and that's that.

