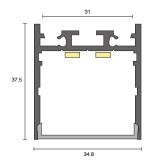
INSTALLATION GUIDE

The ABCDEFG Major of installing **symphony**



DECIBEL WALL MOUNTED







IP20

RoHS

IMPORTANT STUFF

- Please install the profile on a suitable surface.
- This profile is suitable for suspended and surface mounting.
- Please follow our guide, if you don't strange things could happen.
- Ambience is not liable if instructions not followed.
- Tools and screws not included.
- Actual product may vary from the pictures.
- It would be sweet if you 🛟 the packaging.

PLEASE NOTE

Failure to follow installation instructions may void warranty. Please refer to our standard terms and conditions and warranty details:

ambiencelighting.com.au

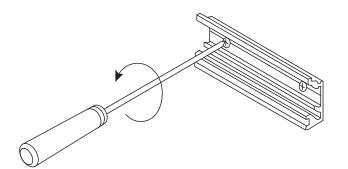


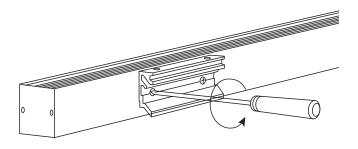


Attach the wall side clip to surface.



Attach the other side of clip to light fixture.







Mount the light fixture onto the wall attachment.



Secure the clips to ensure it stays in place.

Note: Keep hands on screwdriver or it will fall.

