
fine tune

your space



LINEAR
STRIP
PROFILE
LED 'NEON'

create your perfect spatial composition






SYMPHONY FEATURES A VARIED WORLD-CLASS LUMINAIRE COLLECTION
THAT ALL COMES TOGETHER TO PLAY A PART IN CREATING YOUR
PERFECT SPATIAL COMPOSITION.

Ba-bah-da-nana! Symphony is ambience's profile and linear lighting series made right here at our Melbourne HQ. Like all good orchestras it's all about the premium performance. We don't want to make a song and dance about its flexibility – instead, browse the following playlist of swinging hits. Take it away Symphony!





WALL LIGHTS
PENDANTS
FEATURES



Greatest Hits





CONCERTO

You got me baffled baby

Coming in different finishes, the slim and customisable Concerto pendant has a deep baffledeeper than Barry White deep. And while this luminaire might be minimal in aesthetics, its list of attributes create quite a show.



with Hecker Guthrie Pendant

Magdala House

with Jack Fugaro Pendant

Pivot House

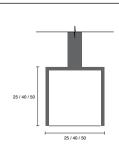
with Architects EAT Custom Pendant

WATT/M Up to 40

COLOUR TEMP

2700K / 3000K / 4000K

90+ CRI













DECIBEL

Let me hear some noise

The Decibel profile system is perfect for when your space needs a little volume. Everything from using as a refined pendant or use it to configure your own intricate shapes and overhead system.

FEATURED

Timezone Robina

Colour Changing Pendants

Tract

with Architects EAT **Customised Grid**

Pendant

WATT/M COLOUR

TEMP

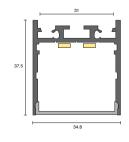
10 / 14.5 / 20 / 30 / 40

2700K-6500K + RGB colour changing

DIFFUSER Opal, Frost, Smoke

CRI

90+



DECIBEL CURVED

Spin you right round

The curved version of Decibel LED profile system is perfect for when your space needs a little volume and curve. If you've got ideas then Decibel curved makes all the right noises.

Virtual Gallery Space FEATURED

Wall Mounted

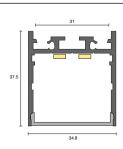
WATT/M 10 / 14.5 / 20 / 30 / 40 2700K-6500K + RGB COLOUR

TEMP colour changing

Optics Opal, Frost, DIFFUSER

Smoke

CRI 90+





OBOE

Play it again and again

Oboe's highlight is its ability to look retro, contemporary and futuristic at the same. The best bit is it's easily customisable in varied lengths and finishes. A truly timeless and classic design that brings the right tone to your space.

Also available in 30mm and 120mm.

FEATURED Eaglemont House

with Architects EAT Crescendo Custom Pendant.

Bicycle Thieves with Pierce Widera

Customised Shelving/

Walkway

WATT/M

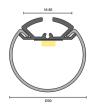
10 / 14.5 / 20 / 30

COLOUR TEMP

2700K / 3000K / 4000K

DIFFUSER Opal

90+ CRI





PANORAMA SMOOTH

It's a smooth operator

The full circle of uniquey uniqueness that's been created with the creative in mind. You can use it by itself as a pendant or to provide illumination for your custom creations. With Panorama your space is your canvas.

FEATURED Up There Athletics
Suspended Pendants

Witchery Bondi

Custom Pendant


WATT/M COLOUR 10 / 14.5 / 20 / 30 2700-6500K + RGB

TEMP

90+

CRI









HARMONY

Play it cool

Harmony's wide distribution is designed to illuminate task surfaces such as prep benches and under bar lighting.
It features a shallow profile for soothing those tight spaces.

FEATURED Nick & Noras

with Studio Y. Concealed Joinery

Lighting

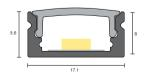
WATT/M 5 / 10 / 14.5

COLOUR 2700K-6500K + RGB colour changing

colour changing
Opal, Frost, Smoke

CRI 90+

DIFFUSER





MEDLEY

All together now

Sweet sounding convenience is a priority with low maintenance and energy efficiency all coming together for this chart topper.

FEATURED Eazy Peazy

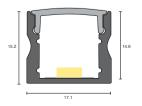
with Carr Design Cove Uplighting

WATT/M 5 / 10 / 14.5 / 20 **COLOUR** 2700K-6500K + F

COLOUR 2700K-6500K + RGB colour changing

DIFFUSER Opal, Frost, Smoke

90+



PRELUDE

The show goes on

Its hallmark is the 90° diffuser for maximum spread in concealed spaces. If you're looking to light shelving, we like to think of it as the opening act for whatever you have on show.

FEATURED Incu Chadstone

with Akin Atelier Accent & Joinery

WATT/M 5 / 10 / 14.5 / 20

COLOUR 2700K-6500K + RGB **TEMP** colour changing

DIFFUSER Opal







PICCOLO

From little things...

Here's something to sing about. Its super small size makes it extremely versatile with its ability to get into tiny spaces to discreetly enhance and fine tune your space with perfectly even diffused light.

FEATURED Sarah & Sebastian

with Landini Associates Recessed Backlight, Cabinet Lighting

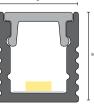
5/8

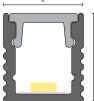
WATT/M

Black, White, Silver, COLOUR


Custom

DIFFUSER Opal, Smoke






Now



LIVE: Smoke Series







RONDO

DJ, spin that wheel!

If you're looking for a curved aesthetic with your LED profile then run your eyes around Rondo. It gives a solid wide beam in those tight concealed spaces.

FEATURED Sneakerboy Chadstone

Joinery

WATT/M 5 / 10 / 14.5 / 20

COLOUR TEMP

2700K-6500K + RGB colour changing

DIFFUSER Opal, Smoke

CRI 90+





SERENADE

Good vibrations

It's beam angles, beam angles and more beam angles with the round lens enabling you to select from a variety of different options. Good for giving joinery an accented edge through light in retail applications and also great anywhere you have a display case.

FEATURED Incu Sydney

with Akin Atelier Wall Wash Shelf Lighting

Symphony Installation

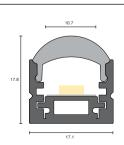
Wall Wash & Joinery

WATT/M 5 / 10 / 14.5 / 20 **COLOUR** 2700K / 3000K / 6500K

TEMP CRI

90+

BEAM 10°/30°/60°/90° ANGLES











SOLO

The one-man band

Sometimes one fitting can lift a space all on its lonesome – the Solo is no exception. Its applications are diverse – in ceilings washing down walls, wall mounted or around mirrors. It also provides the flexibility to customise lengths. Its flat face makes it ideal to create intricate recessed architectural displays.

FEATURED Timezone Robina
Wall Recessed

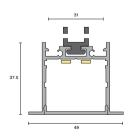
ambience

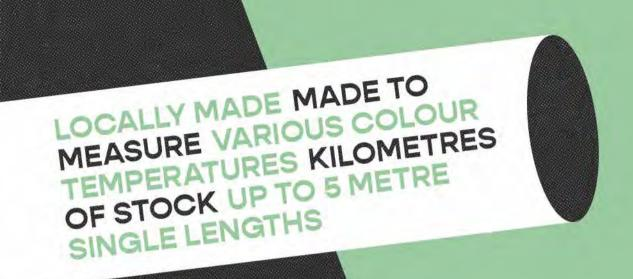
with Studio Y Cove Lighting

WATT/M 10 / 14.5 / 20 / 30 / 40
COLOUR 3000K + RGB

TEMP

CRI 90+








*Melbourne metro, in stock.







WAVE

Make a splash (and some noise)

If you're looking for a smart and unified IP65 rated waterproof profile then the Wave is sure to get you rocking.

5 / 10 / 14.5 / 20 WATT/M 2700K / 3000K COLOUR TEMP 4000K / 6500K WIDTH 8 / 10mm CRI 90+ 24V DC VOLTAGE

BOOST STRIP

Lay 'em off a little

Uplight, laydown, layup - with many uses varying from display cabinets, to art installations and custom luminaires.

WATT/M 5 / 10 / 14.5 / 20 / 25 COLOUR 1600K-6500K **TEMP** WIDTH 8/10/12mm 90+ CRI

VOLTAGE 24V DC

BOOST STRIP MINI

From little things big things grow

For when you want to enhance that tricky space but also conceal the light source.
The Boost Mini will do what it says — be mini, very mini.

WATT/M 5/8

COLOUR TEMP 1600K-6500K

 WIDTH
 5mm

 CRI
 90+







BENDABLE SERENADE

Good Vibrations

For an ultra bendable rounded performance Bendable Serenade is something to really sing about. It's beam angles, beam angles and more beam angles with the round lens enabling you to select from a variety of different options - good for giving joinery an accented edge through light in retail applications, and also great anywhere you have a display case.

APPLICATION Wall Wash

VOLTAGE 24VDC


IP20 / IP44 / IP67 IP RATINGS


Dual BEND DIRECTION

End Feed / Side TAIL TYPES

Feed / Bottom Feed









BENDABLE 'NEON' RANGE

Move it, make it, create it rock on!

Mirrors, bars, feature lights, custom projects, signage, hard-to-reach spots, pendants, bulkheads. Our bendable series is created with the art of creating in mind. Virtuoso has 360° illumination plus it's waterproof and can be used outdoors. With Medley you can cut it at any point, plus you don't have those damn awful LED spots. The ultra petite Piccolo is really something to sing about too with its super small size and versatility.

Whatever your application you're guaranteed an encore performance with this lot.

FEATURED Virtuoso VOLTAGE 24VDC IP RATINGS IP44/IP65 Dual BEND DIRECTION

TAIL TYPES End Feed

LED STRIP

MAESTRO

Inside out and upside down you're turning me

Illuminate those tricky spots or create absolutely delicious layer, depth and accent by curving, shaping and (best of all) hiding your illumination source with the tiny and highly mouldable Maestro.

FEATURED Sarah Sands

with Studio Y. Mirror Application


The Daily Edited with Pattern Studio Perimeter Uplight


WATT/M

COLOUR TEMP

2700K / 3000K / 4000K / 6500K

CRI 90+





EAZY PEAZY CARR DESIGN

FEATURING

PANORAMA PICCOLO

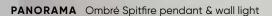
> MEDLEY HARMONY



(03) 9403 6400 sales@ambiencelighting.com.au 50 Enterprise Drive, Bundoora VIC 3083



@symphonylighting ambiencelighting.com.au





PRODUCED!

