

ROLL key features

SI	ΖE	S	
XS			

S

Μ

L

FINISHES

○ White

Black

Custom

TECHNICAL DESIGN

Tridonic SLE G7 COB

2700K / 3000K / 4000K

CRI90>

Colour Consistency

Narrow, Medium, Wide, Flood Distribution Beam Angles

High LOR

High Efficacy

Multiple Dimming Options

Available

Greenstar Compatible

DESIGN

Architectural Design

Global Adaptors

Fully Adjustable

Various Mounting Options

Customisation Available

5-Year Warranty



Multi-Use



Considered Design



Award-Winning Spaces



ROLL XS TRACKLIGHT White



ROLL S TRACKLIGHT White



ROLL M TRACKLIGHT White



ROLL XS SURFACE SPOTLIGHT Black



ROLL S SURFACE SPOTLIGHT Black

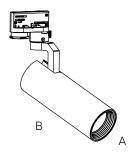


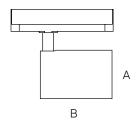
ROLL M SURFACE SPOTLIGHT Black



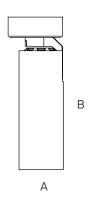
ROLL L TRACKLIGHT White

TRACKLIGHT	
SIZE	MEASUREMENTS (AxBmm)
XS	Ø 65 x 178.5
S	Ø 80 x 180.5
М	Ø 110 x 241
L	Ø 96 x 140





SURFACE	ADJUSTABLE SPOTLIGHT
SIZE	MEASUREMENTS (AxBmm)
XS	Ø 65 x 178.5
S	Ø 80 x 180.5
М	Ø 110 × 241





Maximum Minimalism.

Upon conception and development, the **ROLL** luminaire family was all about what we left out so that we could fit more in. While the Roll XS and Roll S puts the 'mini' in 'minimalism', the Roll L and Roll XL versions are timelessly stylish, refined, versatile and compact in their look – unobtrusive with the option to dim. Whether you're using for its light output and punch or minimal aesthetics – you're sure to make the most out of your space with the **ROLL** family.

ROLL XS TRACKLIGHT Black

